


ROAD MILLAGE MARCH 8, 2016









Infrastructure

Local Streets 20.1 Miles


Major Streets <u>9.08 Miles</u>

Total 29.18 Miles

Condition of City Streets – Paser Ratings

PASER Rating	% Totals of City (2008)	% Totals of City (2015)
Good (6-10)	42%	23%
Fair (4-5)	21%	29%
Poor (1-3)	37%	48%
	100%	100%







City of St Clair

2015 PASER Ratings



Basemap				
ALL BOOK STATES OF				
CANTON AND STREET				
The state of the s				

Asphalt		Concrete/Composite		Total	
PASER Rating	Total Cost	PASER Rating	Total Cost	PASER Rating	Total Cost
5	\$2,361,580	5	\$487,696	5	\$2,849,276
4	\$4,006,177	4	\$750,323	4	\$4,756,500
1-3	\$19,000,614	1-3	\$1,941,468	1-3	\$20,942,082
	\$25,368,371		\$3,179,487		\$28,547,858

Road Millage – Tax Capture

Street Millage - 2.4902

\$470,066 /year

Total Capture =>

\$4,700,660

City of St Clair 2016 - Street Improvement Millage

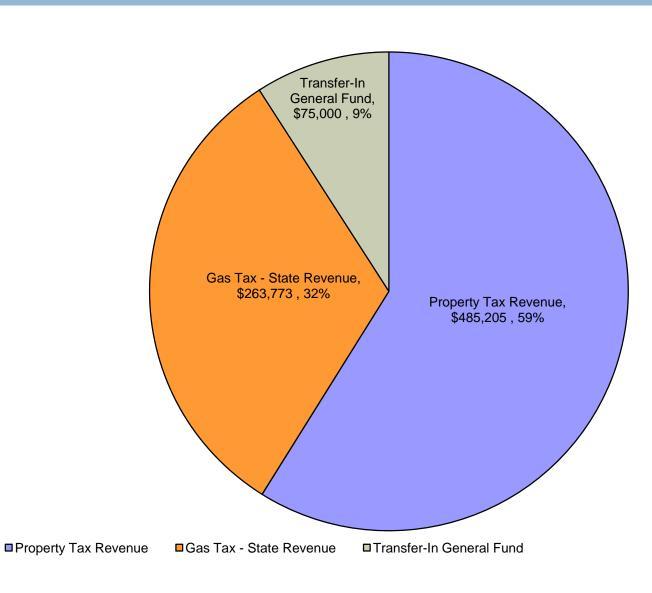
10-Year Street Millage Request - Continuation of Rate on Current Debt Millage							
Millage Rate	<u>Taxable Value</u>	Annual Cost	Mthly Costs				
2.4902	\$70,641	\$175.91	\$14.66				

STREET FUNDING

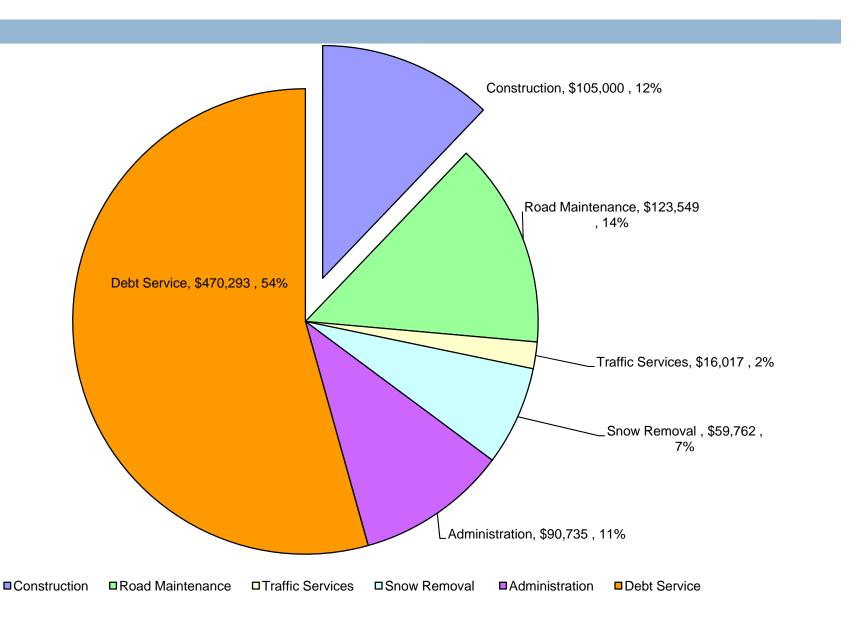
The City of St. Clair maintains Streets with funds received from:

- State Gas Tax
- Voter Approved Millage
- General Fund Transfers

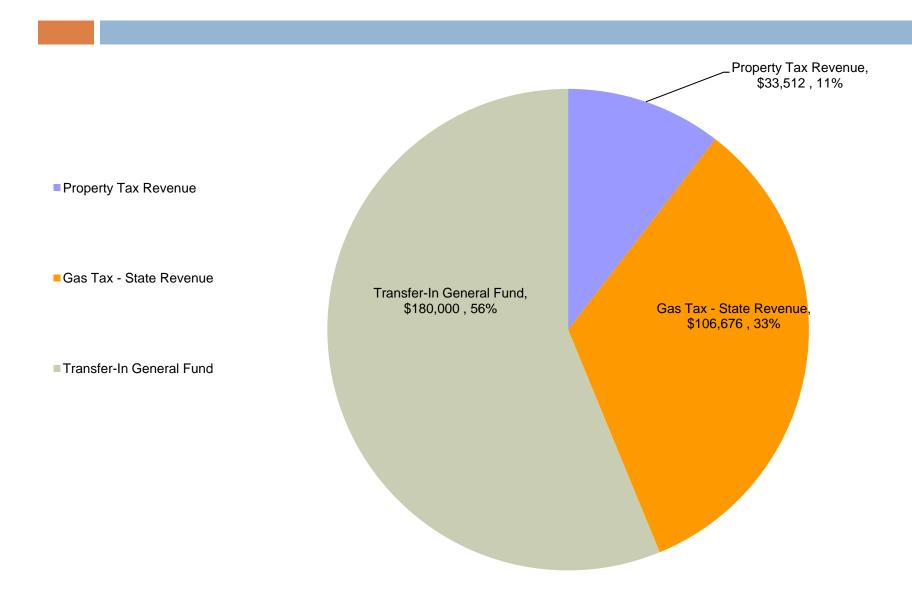
2015-16 Revenues – Major Streets



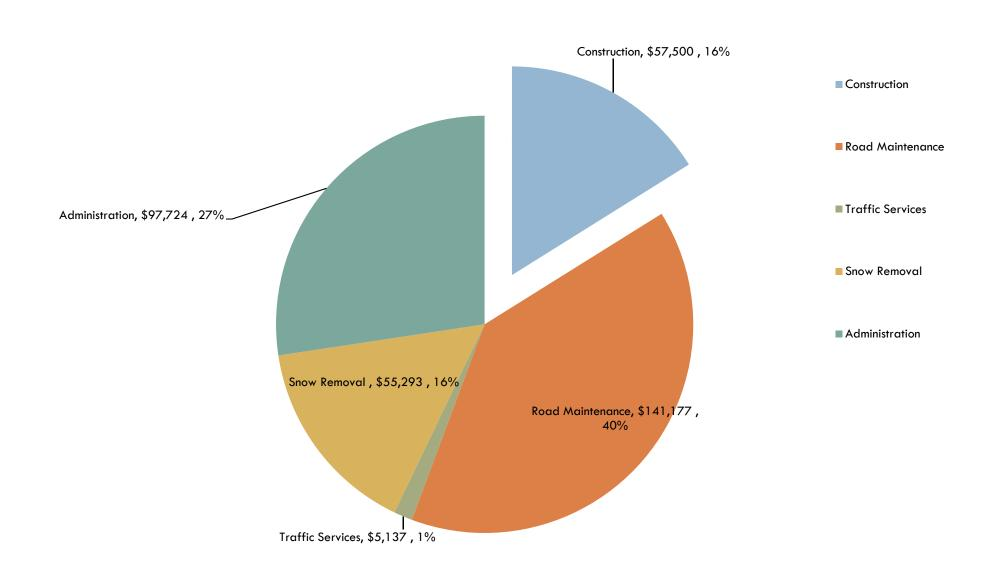
2015-16 Expenses – Major Streets



2015-16 Revenues — Local Streets



2015-16 Expenses – Local Streets



Completed

- Purchased Crack Seal Machine & Started to Utilize
- Asphalt Replacement (small repairs)
- Updated road ratings

Future Efforts

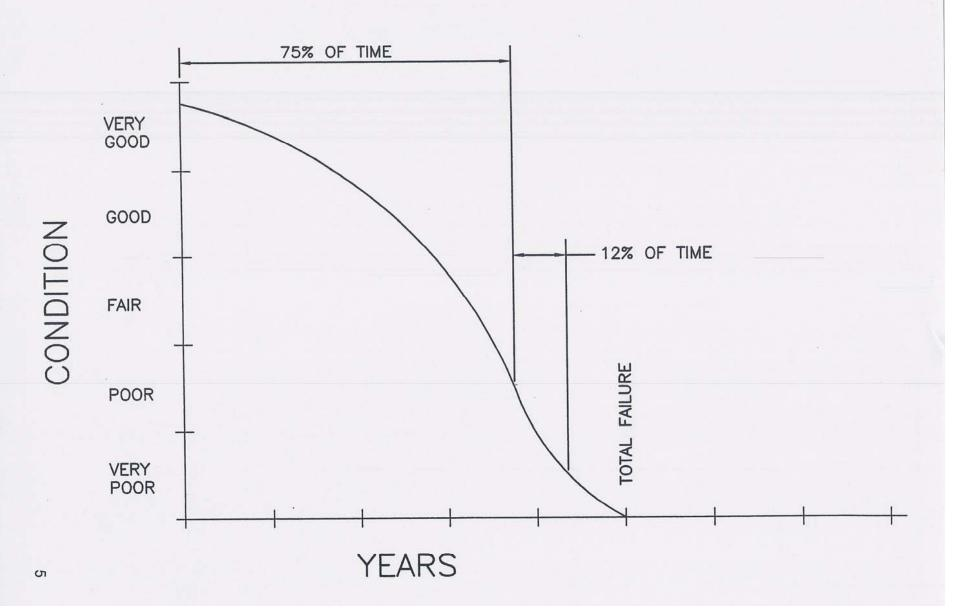
Maintenance

- Continue Crack Seal Program
- Complete more Small Asphalt Repairs

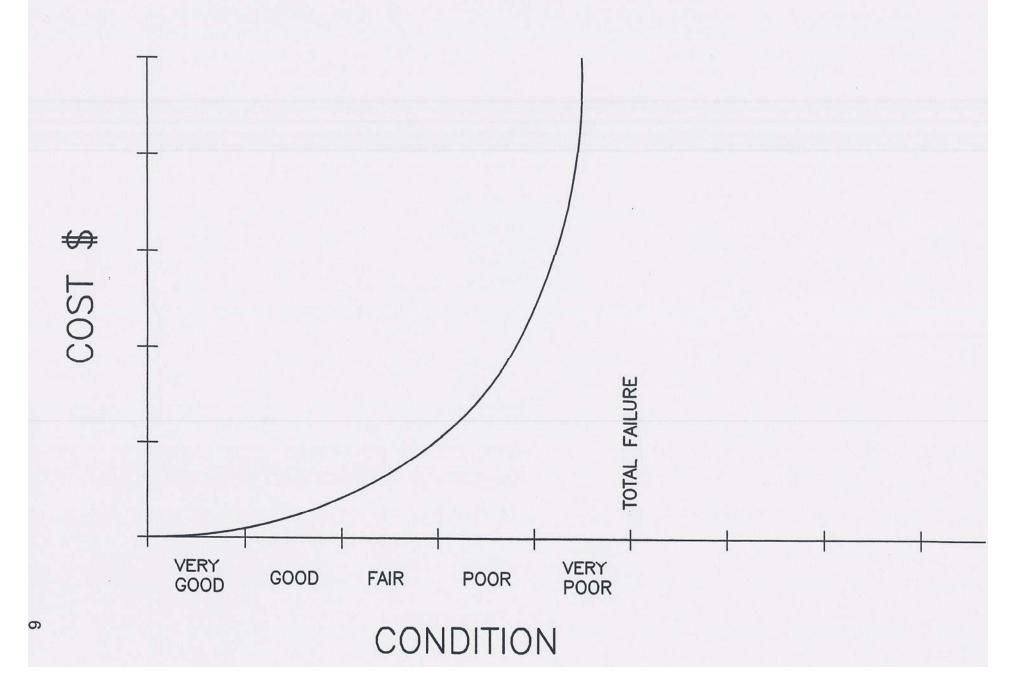
Construction

Road Construction

PAVEMENT LIFE CYCLE



REPAIR COST CURVE



PAVEMENT LIFE EXTENSION

